


Commercial Capabilities





We're for the visionaries.



We're for people who take building to new levels.

We're for people who are passionate about design, who care about the big picture and the smallest detail. We're for people who aren't satisfied with mainstream options. They push the limits of what's possible with the options, innovations and custom solutions that can only be found in Kolbe windows and doors.

TM



We're for expertise.

We're for people who dream of a personalized design experience. That's why you can't find Kolbe windows and doors in the aisles of a home center. You can only purchase our products from a Kolbe dealer, because Kolbe dealers are as passionate about windows and doors as you are about bringing your vision to life.

Leave the details in the hands of a Kolbe window specialist. They'll work with you to make your dream a concrete reality.

We're for possibilities.

We're for people who don't want to compromise their vision to fit anyone else's idea of "standard." We're for handmade touches and virtually limitless options that can't be found within the aisles of a home center.

At Kolbe, each product is truly built to order. Our team members are craftsmen who focus on building one window or door at a time, so they can create custom-built products to fulfill your vision.



We're for quality craftsmanship.

We're for a tradition of excellence that outlasts the latest design fad. The Kolbe story began with a family and a vision. Almost 70 years after the Kolbe brothers began their commitment to producing premium quality windows and doors, products bearing their family name can be found in some of North America's most impressive homes.



We're for innovation.

We're for people who want to take building to new levels of performance, with advancements in not only extraordinary sizes and shapes, but also ground breaking products. We're for creative thinking that redefines what's possible.

Only Kolbe builds windows and doors that do the things you dream about. We're constantly reimagining our windows and doors to take building to new levels.

Let us bring your vision to life.



Table of Contents

The Kolbe Difference 4-5
Commercial Projects 6-33
Wild Turkey Bourbon Visitor Center
University of Virginia 8-9
Ocean House Resort Hotel 10-11
Red Eye Brewing Company 12-13
Sam Swope Center 14-15
The Grand Theater 16-17
Café Deluxe 18-19
WaterColor Beach Club 20-21
University of Minnesota 22-23
Mount Olive Lutheran Church 24-25
Turks & Caicos Sporting Club
Leigh Yawkey Woodson Art Museum 27
Orleans Hotel
The Inn at Harvard

Kinlochen Lodge Jefferson Street Inn Sandy Beaver Center Tivoli Student Union	31 32
Additional Commercial Projects	
Specialty Products	. 36-41
Double Hungs Expansive Views	36
Expansive Views	37
Teutonic [™] Series	38-41
Product Options	42-43
Finish Options	44-45
3D Models for SketchUp	46
3D Models for Revit [®]	47
Commercial Project List	. 48-51



The Kolbe Difference

We're well-known for our custom capabilities and have worked with many architects to build unique windows and doors. So, whether you're envisioning windows or doors in a special wood species, looking to bring a historical building back to a state of beauty, or planning an unusual shape or grille pattern, we will work with you to find the perfect solution for your needs.



Commercial Capabilities

Each of our windows and doors are built-to-order and uniquely crafted to each project's specifications, providing options and configurations that can be geared toward design solutions for commercial projects. Our technical specialists can help provide support on various aspects of your commercial project.



Historical Renovation

Our reputation of producing high-end windows and doors with attention to intricate details lends itself perfectly to historical renovation projects. Our products are designed to marry traditional design aesthetics with new advances in technology, and we offer numerous options to restore beauty to your project. In addition to providing striking design aesthetics, Kolbe can work with you to meet building codes and historical district requirements.



Energy Efficiency

Kolbe windows and doors are available with a wide variety of glass options to meet your energy needs in any climate. In fact, many Kolbe products meet or exceed ENERGY STAR[®] guidelines in most climate zones while reducing energy costs for home and business owners.





3D Models

Kolbe offers a full line of SketchUp and Revit[®] window and door models for design professionals. Models are completely customizable, with the attention to detail you've come to expect from Kolbe. With many libraries to choose from plus added options, you can see why Kolbe's models would be an optimal choice for your next design project.





Sustainable Design

Most components used in Kolbe products are sourced from within 500 miles of our factory, proving we are committed to maintaining ecological sustainability. The species available for our wood products are renewable resources sourced from managed forests, while our aluminum cladding contains 50-75% recycled content and our standard glass contains 25-30% recycled content. In addition, we have achieved FSC[®] Chain-of-Custody certification (FSC license code FSC-C019541).

Impact Certification

K-Force[®] impact modifications are available on a number of Kolbe windows and doors. K-Force products are specially designed with the strength and durability to withstand hurricane force winds and flying debris, and are independently tested to meet or exceed strict building codes in coastal regions. There are no unsightly rods or extra locks to fasten, so Kolbe's impact-certified products offer the same beautiful appearance as non-impact products.



Design Options

For almost 70 years, Kolbe products have been all about customization. We offer many options for our windows and doors, including different wood species, custom divided light patterns, tailor-made shapes, and many interior and exterior finishes to perfectly complement the design aesthetic of any project. We're known worldwide for our custom capabilities and have worked with many architects to build distinctive windows and doors – we can help bring your most innovative ideas to life.




Universal Design

Universal design is the concept of creating spaces that are accessible and comfortable for individuals of diverse physical ability levels. Kolbe offers options for a variety of windows and doors that are not only designed to make independent living possible, but to do it with quality, style and flexibility. Kolbe's options such as sill ramps, motorized operators, larger cranks and lever door handles can help make independent living easier.



-



Wild Turkey Bourbon Visitor Center

Lawrenceburg, KY

Located on a bluff overlooking the Kentucky River, the Visitor Center is the newest addition to the Wild Turkey Bourbon Distillery Complex, one of seven original member distilleries of the Kentucky Bourbon Trail. The 9,140 square foot facility houses interactive exhibits, a gift shop, event venues, a tasting room and administrative offices. Custom Ultra Series beveled direct set windows are an integral component of this building, which was designed as a nod to Kentucky tobacco barns common in the area. Kolbe products, including custom corner windows, helped create a one-of-a-kind building that bridges the gap between tradition & innovation.

Ultra Series extruded aluminum clad beveled direct sets, corner beveled direct sets, geometric windows, and swinging doors with a 70% PVDF fluoropolymer high performance finish in Coal Black and a custom mixed grain fir interior.







University of Virginia

Charlottesville, Virginia

Contributing to the University of Virginia's enduring vision and the architectural tradition established by Thomas Jefferson, Kolbe windows and doors are featured on several campus buildings including the renovated Rouss Hall and Monroe Hall, and the new LEED[®] Gold certified Bavaro Hall. The construction manager selected and installed over 200 Kolbe windows in just one building, including casements, half-circle, elliptical and other radius units, and Sterling double hungs. The ability of Kolbe to provide multiple types and styles of windows that work in both new construction and historical renovation proves our custom capabilities are virtually unmatched.

Ultra Series extruded aluminum clad Sterling double hungs, push-out casements, and radius units with a 70% PVDF fluoropolymer high performance finish in a custom color; Heritage Series Old World Classic double hungs and Heritage Series triple hungs with true divided lites.









Ocean House Resort Hotel

Watch Hill, Rhode Island

For over 135 years, Ocean House resort hotel offered one of New England's most spectacular ocean views. It required updates and two new wings were added. Structural integrity and hurricane-force protection were of the utmost importance, and ultimately Kolbe windows and doors were selected. Over 500 aluminum clad wood windows and 123 doors were installed, including double hungs with custom curved glass, patio doors, and entrance doors. The original true divided lites were replicated with 5/8" wide performance divided lites. K-Force[®] impact upgrades did not detract from the traditional styling, and options met ADA requirements.

Ultra Series Sterling double hungs, custom curved glass double hungs, inswing and outswing entrance and patio doors with 5/8" wide performance divided lite bars and K-Force[®] impact performance upgrades.









Red Eye Brewing Company

Wausau, Wisconsin

At the Red Eye Brewing Company, artisan beer & food are served. This sustainable design project features a wood-burning oven and solar thermal hot water system. Plus, Ultra Series awning windows allow ventilation above the stationary picture windows. Chutney fluoropolymer finish creates a striking exterior, along with 3-1/2" flat extruded aluminum casing. The main entrance doors have glass lites and raised panels, as well as custom moulding and commercial hardware. The French doors that open out to the patio feature full glass lites and 1-1/8" wide PDL bars.

Ultra Series crank-out awnings, picture windows and outswing entrance doors with LoE³-366 glass, Beechwood interior, and Red Wheat interior stain. The patio doors and venting awnings have 1-1/8" performance divided lites, and the exteriors have 3-1/2" flat casing.








Sam Swope Care Center

Louisville, KY

Since opening in 2011, Sam Swope Care Center at Masonic Homes of Louisville has set a new standard for short-stay recovery and long-term care communities. With the belief that happiness is critical to patient treatment, the Sam Swope Center has an environment that feels more like home than a medical setting. Over 1500 Kolbe Latitude® Series windows and Ultra Series doors have been used on the Masonic Home campus, contributing to the homey feel and giving residents a view of the beautifully landscaped grounds. Though two product lines are used, design consistency is maintained due to Kolbe's attention to detail and quality craftsmanship.

Latitude Series casements, double hungs, studio and radius windows in white vinyl and Ultra Series extruded aluminum clad exterior doors, all with exterior brickmould and 7/8" performance divided lites.







The Grand Theater

Wausau, Wisconsin

The Grand Theater, a landmark building in our hometown of Wausau, Wisconsin, was built in 1927. It served initially as the venue for silent movies, later for motion pictures, and is now a performing arts center. Kolbe was called upon to replicate the double hung windows that had adorned the façade of this majestic building for many decades. Our Old World Classic double hungs were the perfect match, providing all the traditional details from the past, along with convenient operation and increased energy efficiency. The building's historic charm has been magnificently restored.

Heritage Series Old World Classic double hungs and reverse cottage-style double hungs with half-circle tops. 1-1/8" true divided lite bars in a colonial pattern, integral ogee lugs, 2" projected sill nosing, and custom color K-Kron II exterior paint finish.







Café Deluxe

Gaithersburg, Maryland

Café Deluxe in Gaithersburg, Maryland's Washingtonian Center features a large indoor/outdoor bar, a lakefront patio for 100 diners, and multiple windows and doors through which to enjoy the beautiful views of the boardwalk. Kolbe provided Café Deluxe's numerous swinging doors, inswing casements and a 15-foot-wide folding window. The folding window opens up the interior bar to the patio and several French doors connect the main dining room to outdoor dining. On the interior, dining rooms are divided by a series of operable windows and doors, which offer open areas, private and semi-private dining.

Heritage Series entrance doors, folding windows, and inswing casements with Vertical Grain Fir interior wood species and a custom stain.







WaterColor Beach Club

WaterColor, Florida

Kolbe windows and doors brought to life the vision shared by both the architect and developer of the WaterColor Beach Club in Florida, part of a 500-acre resort and residential community project near Santa Rosa Beach. Our Ultra Series products met the specifications for this 45,000 square-foot facility overlooking the Gulf of Mexico. Plus, they can withstand the harsh conditions of a saltwater environment. Our 70% fluoropolymer exterior finish ensures that the windows and doors in this spectacular project will remain beautiful over time.

<image>

Ultra Series extruded aluminum clad casements and outswing doors with a 70% PVDF fluropolymer high performance finish in Sand and 7/8" wide performance divided lite bars.







University of Minnesota

Minneapolis, Minnesota

A fixture on the National Register of Historic Places, the University of Minnesota's Folwell Hall underwent three years of extensive renovation in an effort to restore the grandeur of its 1907 Jacobethan architecture. In the 1980s, the building's original wood windows were replaced with a basic, aluminum system, which were not true to the intended historical architectural details. In their place, over 500 Ultra Series Sterling double hungs were installed with custom aluminum panning to reestablish the original architectural vision. Custom safety options such as sash limiters, custodial locks and tempered glass were added to many of the units.

Ultra Series extruded aluminum clad Sterling double hungs with 70% PVDF fluoropolymer high performance exterior finish in a custom color and White Oak interior wood species with a custom color, factory-applied stain.









Mount Olive Lutheran Church

Weston, Wisconsin

A design-build firm created an addition for Mt. Olive Lutheran Church with a 900-seat worship space, offices, a large lobby, and a kitchen preparation area with an adjacent multi-use room. While the original plans called for aluminum storefront products, the architect approved Kolbe's Ultra Series products with wood interiors and extruded aluminum clad exteriors. The ogee direct set profiles met the aesthetic goals, and provide a great deal of daylight. Due to the expansive sizes of the mull units, many required steel supports, which Kolbe was able to provide.

Ultra Series ogee direct set, picture, and quarter-circle windows. The casements are sash set and feature ogee casing, 2-1/4" performance divided lite bars, and 2-1/8" sill nosing. The exterior is clad with extruded aluminum with a 70 % PVDF fluropolymer high performance finish in Rustic.







Turks & Caicos Sporting Club

Ambergris Cay, Turks & Caicos Islands

In 2008, the eye of Hurricane Ike passed directly over the Turks & Caicos Sporting Club, a 1,100-acre private community. A few years earlier, Kolbe products had been installed in the 14 exclusive properties, and met strict architectural requirements. Double hungs, casements, exterior doors and paneled French doors also met the aesthetic expectations. When Ike's 140-mile-per-hour winds battered the island, the K-Force[®] impact certified windows and doors weathered the storm. In fact, Calico Jack's Pavilion, a key gathering spot for residents and visitors, was up and running within days of the hurricane.

Ultra Series crank-out casements, Sterling double hungs, and entrance doors with wood on the interior, extruded aluminum cladding on the exterior, and K-Force[®] impact performance upgrades.





Leigh Yawkey Woodson Art Museum

The Woodson Art Museum has been enhancing lives through art since it opened in 1976. Housed in a two-story English Tudor home on a four-acre estate, the museum features a permanent collection, educational programs, and changing exhibitions, most notably the annual, internationally-acclaimed Birds in Art show. The museum's founders established what has become the Museum's guiding spirit – the marriage of art and nature. Kolbe windows and doors were chosen for the expansion and renovation project because of their ability to provide beautiful views with artisan-quality craftsmanship. A bank of Kolbe casements overlooks the beautiful gardens, allowing visitors to enjoy the outdoors, even when inside.

Ultra Series extruded aluminum clad casements, transoms, picture windows and outswing commercial doors with a 70% PVDF fluoropolymer high performance finish in Timberwolf and a custom White Oak interior.





Orleans Hotel

Old Sacramento, California

The Orleans, a Gold Rush-era hotel, again takes its place as an iconic building in Old Sacramento. Monighandesign painstakingly recreated the three-story street-front to match the original 1865 architecture. Contributing to the replica, Kolbe provided ten-foot tall, wood double doors that open onto the boardwalk, as well as windows with performance divided lites. Double hungs and casements were chosen for the two-story addition, which is concealed from direct view to preserve the historic façade. It reopened in 2008 as a mixed-use space, including 24 lofts, ground-floor retail, and a high-end restaurant.

Heritage Series oversized wood outswing doors, crank-out casements, and double hungs with 1-1/8" wide performance divided lite bars and a K-Kron II exterior paint finish in Truffle.





The Inn at Harvard

Cambridge, Massachusetts

Reminiscent of European architecture of the past, this luxury hotel in Cambridge, Massachusetts opened to its first guests in 1990. Located in Harvard Square and adjacent to historic Harvard Yard, the traditional façade and exquisite details of the building blend beautifully with its surroundings. Over 100 custom Kolbe windows and French doors with a rich cherry interior grace this lovely red brick structure. The grand lobby has the feeling of a town square, with windowed balconies overlooking the atrium, and offers an intimate setting in which to relax.

Custom Heritage Series casement windows, quarter-circle transoms, and direct set full-circle windows with sash set, venting awnings in the center. The windows and French doors have Cherry wood on the interior, 1-1/8" true divided lites and brickmould with a backband.





Kinlochen Lodge

Thompsonville, Michigan

Woven into the incomparable northern Michigan landscape at Crystal Mountain Resort, Kinlochen Lodge provides an experience that truly leaves the busy world behind. Offering thirty-six holes of golf, splendid accommodations, superb alpine and Nordic skiing, excellent food, state-of-theart conference facilities, and entertainment for the entire family, Crystal Mountain's mission is to create an environment in which one can relax, refresh, and renew. The developers of this project chose Kolbe windows to help create the casual-yet-elegant ambience in this resort for all seasons.

Ultra Series casements and transoms with performance divided lites and a 70% PVDF fluoropolymer high performance finish in Chutney.







Jefferson Street Inn

Wausau, Wisconsin

Gateway at Washington Square is an impressive addition to Wausau's historic River District. The four-story building houses office spaces, a restaurant, bar, and meeting facilities, as well as the Jefferson Street Inn on the third and fourth floors. Kolbe's Latitude[®] Series single hungs, studio and picture windows fit well with the understated elegance of the luxury boutique hotel. The multi-chambered extruded beige vinyl windows offer energy efficiency and low maintenance, while keeping with the traditional, historical design. This successful project has helped rejuvenate downtown Wausau.



Latitude Series single hungs, studio and picture windows in beige vinyl with LoE²-270 insulating glass.



Sandy Beaver Center Gainesville, Georgia

Kolbe windows and doors were selected by the architect for an expansion project to the Riverside Military Academy, a prestigious college preparatory academy founded in 1907. Offering a view that extends from floor to ceiling, this 750,000 square-foot complex combines dormitories, a dining room, administrative offices, and an infirmary. Another facility was built to house a fine arts center, and a modern library was built as well. Featuring over 100 Kolbe units, unique details were incorporated into the project design, and Kolbe's custom capabilities helped bring the design to life.






Tivoli Student Union

Denver, Colorado

Originally built in 1866 in an urban area of Denver, these buildings served as a brewery for over a century. Economic hardship forced the brewery to close and the buildings stood vacant for nearly two decades. In the 1990s, the Tivoli site was revitalized and developed as a student union and retail center. Kolbe products were chosen for this massive renovation project due to our extensive custom capabilities. The detail, trim and moulding for each window was made to exactly match the profile of existing units, helping to replicate the original character of this historic landmark.

Ultra Series custom extruded aluminum frame and sash components with a 70% PVDF fluoropolymer high performance exterior finish in a two-tone color scheme – frames are a custom color blue and the sash are Camel. Custom brickmould, sill and mullion extrusions



Additional Commercial Projects



Camden Station Baltimore, Maryland

As the northern gateway to Baltimore's Oriole Park, it was imperative that a deteriorating Camden Station be restored to the dignified building it once was, and Kolbe windows were an element in rejuvenating this historic landmark. Kolbe was specified by the architect, due to our ability to provide window products that would meet not only the demands for historical authenticity, but also offer greater energy efficiency and resistance to water penetration.



Ribbeck Office Building

Lake Charles, Louisiana

Kolbe fixed casements and commercial doors lend a streamlined appearance to this project, while the geometric windows at the apex of the building accent the contemporary design. The diamond pattern of the performance divided lites mirrors the pattern in the brickwork, making sure all of the building elements work together. The distinctive architectural style of this office complex has drawn attention from the local community, winning a Louisiana AIA "Honor of Excellence Award."



Cetrella Bistro & Café Half Moon Bay, California

Located in Half Moon Bay near San Francisco, California, this awardwinning restaurant was designed with a simple, yet elegant Mediterranean appearance. From the ochre and soft greens of the facade, to the terra cotta pots brimming with colorful flowers and herbs, the first impression is welcoming. An open concept allows fantastic views, as well as intimate settings. Kolbe wood entrance doors, casements, and awning windows provide a full view of the beautiful surroundings as guests enjoy a gourmet meal with good friends.





Wausau Area Boys & Girls Club

Wausau, Wisconsin

This contemporary facility was designed to provide a warm welcome and safe haven for children in our local community. Kolbe's Ultra Series windows are the perfect complement to the open concept of the architects' design. The Boys & Girls Club is an important non-profit organization, and this club in our hometown provides a positive place for children to have fun.



Hastings City Hall

Hastings, Minnesota

Among the numerous architectural gems in Hastings, Minnesota, is the original Dakota County Courthouse, constructed from 1869-1871. It served as the county seat for over 100 years, and in the 1990s was completely refurbished and turned into Hastings City Hall. Energy efficient Kolbe products were chosen for the renovation, and our custom capabilities allowed us to craft windows that helped preserve the integrity of the building's classic architecture.



Morningside Medical Building Bend, Oregon

Exquisite detail went into designing the front entrance of this community-based outpatient clinic for veterans and their families. Kolbe's Latitude[®] Series vinyl windows helped provide a sophisticated finish, from the large, custom direct set radius unit above the main entrance to the head and sill trim surrounding the units. Providing energy efficiency, architectural details, and a full array of options, Kolbe windows were an excellent match for this project.



At Kolbe, we care about the big picture as well as the smallest detail. We're constantly innovating to provide products that push the limits of what's possible. Numerous specialty products are available to help take your project to new performance levels.

Double Hungs Beyond the Ordinary

Kolbe offers double hungs to meet virtually every application, from old world aesthetics to massive sizes. Majesta and Sterling double hungs have concealed jamb liners, traditional design, and are available as either Heritage wood or Ultra extruded aluminum clad units.



Majesta[®] Double Hung

Majesta double hungs are designed for massive openings and can reach sizes of up to 6' x 12'. They offer exceptional performance ratings against air, water & structural forces. Units can meet a rating of CW-PG65 for units up to 56" x 96" and LC-PG65 for units up to 60" x 120". Despite the large sizes, Class 5 balances help them operate smoothly.

Sterling Double Hung

U.S. Patents 7,296,381; 7,448,164; 8,196,355 & 8,429,856

Sterling double hungs feature a patented interior wood cover to conceal the jambliner, while giving windows a rich, full-wood appearance. The lock system boosts performance to a level not often reached by double hung windows – they can meet a rating of LC-PG65 and an impact rating of IPD4. Plus, Ultra Sterling double hungs have attained HVHZ (High-Velocity Hurricane Zone) certification in Florida. Class 5 balances can be incorporated to offer larger size units.





Old World Classic

Heritage Series Old World Classics are old-style wood chain & pulley windows. They have brass pulley systems, solid brass chains, and alloyed weights. This allows incredibly easy operation, due to the proportional balance between the sash and weights. Choose from single, double or triple hungs. Ogee lugs can be integrated into the top sash stiles for historical authenticity.

VistaLuxe°Collection

Create an opening that complements your design with the VistaLuxe[®] Collection from Kolbe. VistaLuxe Collection windows and doors are designed to be mulled together, combining function and style while maintaining clean lines. An industry-leading frame-to-daylight-opening ratio lets the view take center stage through these sleek, sophisticated windows and doors.

An extruded aluminum exterior provides low-maintenance durability, while a wood interior proves modern design can be warm and organic. The VistaLuxe Collection gives architects the flexibility to combine multiple units into unique, compatible configurations, while maintaining symmetry and sightlines. To perfectly match your architectural design and performance requirements, products in the VistaLuxe collection are available in three different profile styles: Flush (shown at right), Accent, and Accent Plus.



Expansive Openings

Add an expansive scenic addition to your design project with folding windows and doors, TerraSpan[®] lift & slide doors, or multi-slide doors. Whether in a restaurant, resort, or any other gathering space, these products span massive lengths to combine indoor and outdoor space.

Folding Windows and Doors

Folding windows and doors are available in many configurations, including panels folded to one side, split and folded to either side, floating, and can incorporate swinging access panels or doors. Ultra Series, Heritage Series, and VistaLuxe complementary folding windows and doors are available, for consistency with the other windows and doors in your project.





TerraSpan[®] Lift & Slide Doors

TerraSpan lift & slide door panels are available in multiple configurations, and can recess into a wall pocket or stack in the opening – even 90° corner units are available. Sill and hardware options are available for TerraSpan doors, as are many of the other aesthetic options available for the Ultra Series.

Multi-Slide Doors

When an expansive opening would be ideal, but space and resources are limited, multi-slide doors are a good choice. Multi-slide doors are available in many configurations, sizes, and with many customizable options to fit any design aesthetic. Ultra Series and VistaLuxe complementary multi-slide doors are available.



Specialty Products: Teutonic[™] Series

The commercial-grade window and door designs within Kolbe's Teutonic Series lead the industry in thermal performance, allowing you to create building envelopes with large window-to-wall ratios that minimize energy loss while reducing condensation, enhancing security and improving acoustic control. The energy performance of the Teutonic Series is simply outstanding, with glass options available to reach total U-values as low as 0.17 for a fixed window. These performance attributes make the Teutonic Series an attractive alternative to all-aluminum systems.

Energy Performance

The energy performance of the Teutonic Series is simply outstanding, with glazing options available that can achieve energy performance ratings up to R5, with U-values as low as 0.20 for a tilt-turn product and 0.17 for a fixed window. The results of using these products in commercial buildings can be seen in lesser HVAC loads and lower heating/cooling costs. The compression seal technology that is used in the design and construction of these products provides a tighter building envelope which also helps improve the building's overall performance.

By visiting the professional library at www.kolbecommercial.com and utilizing the **Energy Database Search**, you can determine what product achieves the highest level of energy performance for your application and geographic location. Based on the product and glass options you choose, the **Energy Estimator** will calculate the energy savings on a commercial building. It allows for the input of information on comparative windows, glazing square footage, and energy costs to calculate an estimated amount of savings that could be realized with the Teutonic Series.



Whether using Teutonic Series products in new construction or replacing older aluminum products, the benefits of using these high-performing windows and doors are numerous. The purposeful and practical design of steel-reinforced, thick-wall uPVC frame and sash members provides the core of its strength and functionality in a sustainable building. The uPVC material provides a very long service life and can resist fading over the lifetime of the product. The Teutonic Series can also contribute towards points within the LEED[®] Rating System.

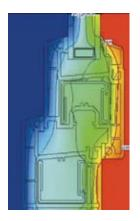


Commercial Ratings

The Teutonic Series meets many of the same structural performance values that aluminum systems provide, yet far exceeds aluminum on thermal performance. This is accomplished through the unique design and engineering of the series:

- Fusion-welded corners enhance structural strength and offer a cleaner finish
- > Dual overlapping neoprene gaskets provide a tight seal against air and water infiltration
- Galvanized steel-reinforced chambers increase structural integrity and performance

Product	Size Tested	DP Rating
Tilt-turn window	48" X 71"	CW-PG80
Fixed window	60" X 99"	CW-PG70
Tilt & Slide door	95" X 83"	LC-PG40
Outswing door	72" X 96"	LC-PG20



Impact Performance

Over the years, strict building codes have been implemented in coastal areas to require the use of high-performing products within structures to withstand these harsh conditions. Teutonic Series windows and doors can be produced in versions that meet the stringent protection requirements in these unforgiving environmental conditions.

Product	Size Tested	DP Rating	Impact Zone
Tilt-turn window	44" X 80"	DP65	IPD4
Fixed window	48" X 98"	DP65	IPD4
Tilt & slide door	96" X 96"	DP80	IPD4
Outswing door*	74" X 98"	DP65	IPD4
Single horizontal or vertical mull	107" X 77"	DP70	IPD4
T-mull or Plus-mull	89" X 96"	DP70	IPD4



* Frame all 4 sides required. All units must use the North American frame to be impact certified.

STC Ratings

Through the use of thick-walled frame and sash extrusions as well as the gasket system in the compression seal technology, the Teutonic Series delivers ratings much better than the traditional aluminum products found in most commercial settings. Installing laminated glass or triple pane glass units can further increase the sound-blocking performance of these windows and doors. Numerous glass configurations can be utilized, providing a wide range of STC values.

Product Type	Glass Configuration	STC Rating	OITC Rating
Tilt-turn window	1" standard insulated glass	35	29
Tilt-turn window	1" insulated glass with 1/4" laminate	37	29
Tilt-turn window	1" insulated glass with impact laminate	37	33
Tilt-turn window	1-3/8" insulated glass with 1/4" laminate - both panes	43	34
Fixed window	1" standard insulated glass	28	23
Fixed window	1" insulated glass with 1/4" laminate	36	29
Fixed window	1" insulated glass with impact laminate	36	31
Fixed window	1-3/8" insulated glass with 1/4" laminate - both panes	39	28
Tilt & slide door	1" standard insulated glass	31	24
Tilt & slide door	1" insulated glass with 1/4" laminate	36	29
Tilt & slide door	1" insulated glass with impact laminate	36	32
Outswing door	1" standard insulated glass	30	25
Outswing door	1" insulated glass with 1/4" laminate	36	30
Outswing door	1" insulated glass with impact laminate	36	32



Blast Mitigation

Blast mitigation for windows involves the product being able to withstand the vast pressures of an explosives blast along with keeping the glass in the opening, preventing debris and the glass itself from entering the building. Teutonic Series fixed windows and tilt-turn windows have options for blast mitigation. Each of these units meets different performance criteria that have been set by the GSA (General Services Administration). These windows meet the tested requirements for the Unified Facilities Criteria Department of Defense Minimum Antiterrorism Standards for Buildings.

Product Type	Tested Size	Result
Tilt-turn window	35-3/4" x 79-3/4"	Conditions 1 and 2 per GSA criteria [†]
Fixed window	36" x 79"	Condition 2 per GSA criteria [†]

[†]North American frames only.

Specialty Products: Teutonic[™] Series

Teutonic Series Tilt-Turn Window

The specialized hardware system of the Teutonic Series tilt-turn allows the sash to tilt inward at the top of the window to provide secure ventilation, or turn into the room, providing a wide opening for even more ventilation or emergency egress. The hardware wraps completely around the sash, providing multiple locking points between the sash and frame. Operational configurations include a standard tilt-turn unit, a tilt only (hopper) unit, or a turn only (inswing) unit.

- Energy values (unit U-values) from 0.20 0.44 can be achieved, depending upon the specific glazing options selected
- Commercial window (CW) ratings reaching a CW-PG80
- Impact-rated for IPD4 with a DP65 performance
- Blast mitigation rated in GSA Conditions #1 & #2
- ▶ STC (Sound Transmission Class) rated up to STC 43


Teutonic Series Fixed Window

The Teutonic Series fixed window is the perfect complement to any of the other units within the series. These high-performing stationary windows can be utilized as a large picture window or can be mulled to another unit type within the series to create expansive window assemblies.

- Energy values (unit U-values) from 0.17 0.46 can be achieved depending upon the specific glazing options selected
- Commercial window (CW) ratings reaching a CW-PG70
- Impact-rated for IPD4 with a DP65 performance
- Blast mitigation rated for GSA Conditions #1 & #2
- STC (Sound Transmission Class) rated up to a 39







Teutonic Series Tilt & Slide Door

The Teutonic Series tilt & slide door offers high performance and an alternative to standard swinging doors, especially when space is at a premium. These doors are manufactured with specialized hardware that allows the door panel to tilt inward at the top for secure and easy ventilation. The hardware also allows the door panel to open parallel to the fixed panel and travel smoothly to a fully-opened position. The use of compression seal technology and innovative hardware elevate this unit's performance well above a standard sliding patio door.

- Energy values (unit U-values) from 0.22 0.44 can be achieved, depending upon the specific glazing options selected
- ▶ Commercial window (CW) ratings reaching a CW-PG55
- Impact-rated for IPD4 with a DP80 performance

Teutonic Series Outswing Hinged Door

The Teutonic Series outswing hinged door offers high performance in a traditional door configuration. The use of compression seal technology, as used across the entire Teutonic Series, is the basis of product performance design for the swing door.

- Energy values (unit U-values) from 0.23 0.44 can be achieved, depending upon the specific glazing options selected
- Commercial window (CW) ratings reaching LC-PG20
- Impact-rated for IPD4 with a DP65 performance







Product Options

K-Force[®] Impact Products

Specially developed with great strength and durability to withstand hurricane force winds and flying debris, our impact products are designed to have the same beautiful appearance for which other Kolbe products are known. No unsightly brackets or visible rods that hold the sash in place; no extra locks to fasten in order for the units to provide exceptional performance against the elements. K-Force impact products are independently tested to meet or exceed the strict building codes of coastal regions. In fact, some Ultra casements with impact modifications have achieved design pressure ratings of up to 85 psf.



Exterior Brickmould & Casings

Whether you choose wood, clad or vinyl products, we have many exterior brickmould, casing and nosing profiles. If your project demands a unique touch or historical accuracy, we can create custom profiles for most of our products. The trim options are color-matched to the windows as standard. But, for added interest, ask for a color combination between the trim, frames and sash.

Brickmould, casing, and sill nosing are factory-applied as standard to Heritage Series products for convenience on the jobsite. For Ultra and Latitude Series products, brickmould may be ordered factory-applied or it may be field-applied by snapping it into the integral accessory grooves.

Fully-Aligned Sight Lines

Most of Kolbe's complementary units are sash set as standard. This means that, in most instances, the sight lines of windows and doors will align with the transom or radius windows stacked above. Plus, if you choose one of our divided lite options, the bars will align between mulled and stacked units as well. No more "unpleasant surprises" when you stand back to admire the project you've worked so hard to complete. Kolbe also offers direct set transom and radius units.





Glass for All Climates

To achieve energy efficiency across climate zones, we use double pane insulating glass with LoE²-270 coating for most products. For many products we also offer triple pane insulating glass, which can achieve even better energy ratings. These options allow many of our products to meet or exceed energy efficiency standards that qualify for ENERGY STAR[®] in the USA and/or Canada. In addition,

several Kolbe windows have met the ENERGY STAR Most Efficient criteria for 2014. We have many other glass and coating options to choose from, including LoE²-240, LoE³-366, spandrel, tempered, laminated, tinted, patterned, and decorative glass.



Preserve Film to Protect Glass

We also offer the option of Preserve, a protective film applied to both the interior and exterior of insulating glass units. This film not only protects the glass from scratches during transit and construction, but also reduces the time involved in jobsite cleanup.

Divided Lites and Glazing Beads

Commercial projects often require very specific architectural details. Divided lites, grilles and glazing beads can help to successfully achieve your aesthetic goals. Choose a standard colonial pattern or replicate an existing pattern. We can even help create a completely unique pattern.

True Divided Lites

True divided lites are often necessary for projects that must meet rigid historic district regulations. They are available for most Heritage Series wood products in various widths.

Performance Divided Lites

Performance divided lites (PDL) are available for most of our products. Options include various widths, colors and profiles. Beveled profiles are standard, however ovolo and square interior bar profiles are available for many products as well. Plus, wood glazing beads can match those PDL historical bar profiles. The great advantage of PDL is that it simulates a historic look while maintaining energy efficiency.









Finish Options

Interior Wood Species

While most of our wood windows and doors are built from pine as standard, we often craft windows and doors from other wood species. Our wood species, including Mahogany, are sourced from managed forests. If a special wood species will enhance the beauty of your project, we'll do our best to achieve your vision. FSC-certified wood species are also available for green building projects. *(FSC® license code FSC-C019541)*






Interior Finish Options

For units that are ready to install upon delivery, Kolbe's wood windows and doors can be prefinished on the interior with one of the water-based stains or paints shown. Stained

units are given two coats of satin finish clear sealer. To enhance the natural beauty of the wood, a double clear coat is also available without stain. Because our interior finishes are waterbased, low-VOC stains and paints, you can rest assured you've made an environmentally conscious decision. Custom colors are also available.



Spiced Walnut	Sunset Oak	Chestnut	Cherry	Library Red	Coffee Bean	Ebony
Bright White	White	Abalone	Silk	Ivory Tusk	Natural Cotton	Beige

Printed images of wood species and stain options will vary from actual product colors. Selections should be made based on color samples available from your Kolbe dealer. Most Latitude Series products are available with a wood look interior in Natural Oak, Natural Cherry, Dark Oak, or White Ash.

Stain colors are shown on pine. Since no two trees are identical, wood can be expected to differ both in color and graining. These factors will influence the stain's final color.

Interior paint is not available for Latitude, Windquest, or Teutonic Series products. Integral interior colors for Latitude and Windquest Series products include White and Beige. Integral interior colors for Teutonic Series products include White, Beige, and Sand.

Exterior Finish Options

Kolbe's *Heritage Series* wood products can be coated with K-Kron II, an exterior paint finish that offers a way to enhance the crisp, clean look of wood windows and doors. We also offer a heat-reflective polyurethane coating in numerous colors for our *Latitude Series* and *Windquest Series* products. Custom options are also available. Contact your dealer for exterior finish samples.

Exterior Finish Options (continued)

Kolbe's *Ultra Series* and *VistaLuxe® Collection* clad products are finished on the exterior with a commercial-grade, 70% PVDF fluoropolymer coating that meets the requirements of AAMA 2605 specifications – the highest level in the industry. This finish carries up to a 30-year warranty, and many color options (as well as custom colors) are available for design

flexibility. Mica finishes are also available for Ultra Series and VistaLuxe Collection clad products, to add dimension and interest to the exterior look. In addition, a variety of unique, anodized exterior finishes are available for Ultra Series and Ultra Pure Natural VistaLuxe Collection clad products. White White Abalone Cotton Spiced Rustic Vinegar Camel Alabaster Mudpie Beige Coal Black* Gingersnap Truffle Frosted Jade Hartford Manchester Green Leat Chutney Antique Red Merlot Patriotic Blue Medium Clear Bronze Dark Bronze Black Anodized Anodized Anodized Anodized Driftwood Hazelnut Autumn Spice Golden Harvest Pesto Espresso Mica Mica Mica Mica Mica

* Coal Black is not available for Heritage Series wood products.

Pearlescent

White Mica

Windquest & Latitude products are either white or beige as standard; the color is an integral part of the vinyl extrusions. They may be finished with most of the colors shown above, with the exception of Ultra Pure White, White, Beige, Antique Red or Patriotic Blue. Windquest Series Miami-Dade NOA certified products include only white vinyl products. Exterior coated or beige vinyl products are not allowed to receive label.

Cosmic Gray

Mica

Night Sky

Mica

Café Noir

Mica

Integral exterior colors for Teutonic Series products include White, Beige, and Sand. Durable Renolit® EXOFOL FX exterior laminate is available in Silver and Bronze.

Mica

Some options for our products may have limited color offerings or may incur a nominal charge. Check with your Kolbe dealer for further details on pricing and availability.

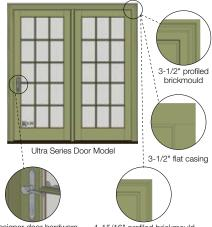
Printed images of exterior finishes may vary slightly from actual colors. Selections should be made based on actual color samples available from your Kolbe dealer.

There is a "color range" with anodized colors. That is, there is an acceptable "light" to "dark" color range that can be experienced on any job. According to AAMA 611-98 specifications, Section 8.3, the range may be up to 5 Delta E's. We can provide from our anodized vendor color samples of this color range if requested. The color range is due to numerous variables which include (but are not limited to) the shape of the parts, alloy variations and time in the anodizing process. This colud mean that a sash part may appear slightly different in color than a frame part. This is/will be acceptable. Even the samples that may be provided may vary from the final product due to the variables. You must be aware of this as this will be considered acceptable.

3D Models for SketchUp

Ultra Series SketchUp Model Features

- All standard sizes available for all unit types
- Exterior trim options, including 1-15/16" profiled brickmould, 3-1/2" flat casing and 3-1/2" profiled brickmould – models have layers that allow you to turn these features on or off
- Performance divided lite options in a colonial pattern allow you to create different configurations by specifying the number of lites high and wide
- Designer door hardware
- A wide variety of interior wood species and stains
- Over 30 exterior colors to choose from



Designer door hardware 1-15/16" profiled brickmould

Windquest[®] Series SketchUp Model Features

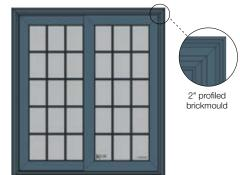
- All standard sizes available for all unit types
- 2" brickmould models have layers that allow you to turn this feature on or off
- Performance divided lite options in a colonial pattern allow you to create different configurations by specifying the number of lites high and wide
- Over 30 exterior colors to choose from

TerraSpan[®] Lift & Slide Door SketchUp Model Features

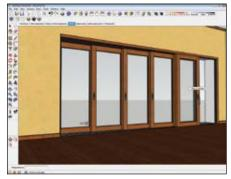
- Dynamic components flexible components that have intelligent attributes, relationships, and behaviors. With a dynamic model you can create one component that will have dozens, hundreds, and even thousands of permutations of itself. For example, by changing the model properties in panel height, panel width, and number of panels, you can represent a series of models in one. You also have the ability to open and close the door with just a click of your mouse.
- Designer door hardware
- A wide variety of interior wood species and stains
- Over 30 exterior colors to choose from

VistaLuxe® Collection SketchUp Model Features

- Standard sizes available for all unit types
- Over 30 exterior fluoropolymer finishes
- ▶ 13 mica exterior finishes
- Kolbe's stain palette on various wood species



Windquest Series Door Model



Step 1: click the first door panel to activate the door Step 2: click the panel again to open the first panel



3D Models for Revit[®]

Ultra Series Revit Model Features

- All models are parametric, meaning you can design objects by modeling their components with real-world behaviors and attributes
- Models are constructed with 1-15/16" profiled brickmould and sill nosing, with additional casing and sill assemblies available for download
- Performance divided lite options in a colonial pattern allow you to create different configurations by specifying the number of lites high and wide
- Over 30 exterior colors to choose from

Teutonic[™] Series Revit Model Features

- Models are constructed for both the European and North American • frames
- Double and triple pane models are available for each of the Teutonic Series products
- Tilt-slide door models are available in both the 2-15/16" and 3-7/8" thick door panels
- Outswing door models are available in the 3-sided frame with aluminum sill as well as the 4-sided frame

VistaLuxe[®] Collection Revit Model Features

- Models are constructed for casements, awnings, direct sets, swinging doors, and complementary multi-slide doors
- Various models within the Flush and Accent styles for casements, awnings and direct sets
- Complementary multi-slide door models are built with 3" stiles and top rail and 5" bottom rail
- Models are detailed, yet easy to use

Other Features of Kolbe Revit Models

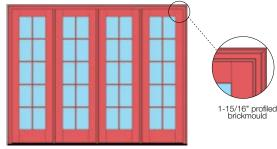
- Type catalogs allow you to upload all standard sizes of a product type (example: all standard size casements) •
- Models intelligence allows you to add additional information about the product into the program, including architectural details, product features and options, green building information, impact product data and more

Where To Download Kolbe's 3D Models

- www.kolbe-kolbe.com In the Architect Library or on product pages, look for the SketchUp
- seek.autodesk.com
- CADdetails.com
- library.smartbim.com

Another Resource for Kolbe SketchUp Models

3dwarehouse.sketchup.com



Ultra Series Door Model



Teutonic Series Tilt & Slide Door Model









Commercial Project List

CA

FL

KΥ

MI

NJ NJ

NY

PA VA

VA

WI WV



Assisted Living Facilities

St. Francis Retirement Center	Redwood City
Haven Hospice	Jacksonville
Sam Swope Care Center	Louisville
Kalkaska Memorial Health Center.	Kalkaska
Reformed Ministries Assisted Living	Old Bridge
Canterbury Village	Orange
Parker Monroe Assisted Living	Cranbury
Hospice of Lancaster	Lancaster
Spring Arbor Assisted Living	Leesburg
Spring Arbor Assisted Living	Winchester
Stoney River Assisted Living	Marshfield
Greenbrier Manor Assisted Living	Lewisburg

Banks & Financial Institutions

Ameriprise Financial	Tuscaloosa	AL
First Republic Bank	Los Gatos	CA
Weston Savings Bank	Weston	СТ
Ameris Bank	Jacksonville	FL
First Landmark Bank	Marietta	GA
Creston National Bank	Creston	IA
American Charter Bank	Elk Grove Village	IL
Old Plank Trail Bank	New Lenox	١L
Hingham Savings Bank	Nantucket	MA
Fifth Third Bank	Elk Rapids	MI
Fifth Third Bank	Suttons Bay	MI
Chase Bank	Montclair	NJ
Chase Bank	Sussex	NJ
BNY Mellon	New York	NY
Summit Bank	multiple loc.	NY
Fulton Bank	Lititz	PA
Omni American Bank Building	Grapevine	ТΧ
First Citizens Bank Branches (100+)	Southeastern	US
Wheat First Securities	Leesburg	VA
Horicon Bank	Oshkosh	WI
Peoples State Bank	Wausau	WI
Meeteetse Bank Building	Meeteetse	WY

Educational Institutions, Museums & Art Centers

University of Alabama	Tuscaloosa	AL
Arizona State University	Tempe	ΑZ
MacDonald Bldg./Dawson Cole Glry.	Carmel by the Sea	CA
St. Mary's College	Moraga	CA
Sierra Madre Elementary School	Sierra Madre	CA
Central Middle School Gym	San Carlos	CA
Reagan Ranch Center	Santa Barbara	CA
St. Mary's Academy	Cherry Hills	CO
Tivoli Student Union	Denver	CO
Durango Discovery Museum	Durango	CO
Union Colony School	Evans	CO
Bacon Elementary School	Fort Collins	CO
Blevins Junior High School	Fort Collins	CO
Colorado State University	Fort Collins	CO
Heath Junior High	Greeley	CO
Timnath Elementary School	Timnath	CO
Spanish Peaks Library	Walsenburg	CO
Yale University	New Haven	СТ

Connecticut College	Ne
Connecticut College	
Washington Lab School	W
Flagler College	St
Lightener Museum	St
St. August. Pirate & Treasure Museum	St
University of Georgia	At
Georgia Tech	At
Oatland Island Wildlife Center	Sa
Abraham Baldwin Agricultural College	Tif
University of Iowa	lo
Four Rivers Environmental Edu. Ctr.	Cł
Loyola University	Cł
University of Chicago	Cł
Max McGraw Wildlife Foundation	Du
University of Kentucky	Le
Thayer Academy	Br
Harvard University	Ca
	Ar
Annapolis Elementary School	
St. John's College Library	Ar
Johns Hopkins University	Ba
Loyola College	Ba
University of Maryland	Co
St. Mary's College of Maryland	St
Lighthouse Youth Center	Ell
Betsy Lane Oliver Art Center	Fr
Ramsdell Theatre	M
University of Minnesota	Mi
Art Space Northern Warehouse	St
Pembrook Private School	Ka
Northwest MS Community College	Se
University of NC Asheville	As
University of NC Chapel Hill	Cł
Wicker School	Sa
Blair Academy	Bl
The Lawrenceville School	La
NJ Institute of Technology	Ne
Lawrenceville School Campus	Pe
Princeton University	Pr
Pease Library	Ri
Kean University	Ur
The Pratt Institute	Br
Governor's Island Welcome Center	Ne
Grant's Tomb	Ne
Syracuse University	Sy
Westhampton Free Library	W
YWCA	Ŵ
Ohio University	At
Miami University	0>
Steele Mansion	Pa
Alton Mill Arts Centre	Alt
Guelph Civic Museum	Gu
Laurentian University	Su
Upper Canada College	То
Trillium Farm Old School Building	Co
University of Oregon	Eu
Lebanon Valley College	
	Ar
Bryn Mawr College	Br

lew London	СТ
Vashington	DC
St. Augustine	FL
St. Augustine	FL
St. Augustine	FL
Athens	GA
Atlanta	GA
Savannah	GA
Tifton	GA
owa City	IA
Jwa Gity	
Channahon	IL
Chicago	IL
Chicago	IL
Dundee	IL
exington	KΥ
Braintree	MA
Cambridge	MA
Annapolis	MD
Annapolis	MD
Baltimore	MD
Baltimore	MD
College Park	MD
St. Mary's City	MD
Elk Rapids	MI
rankfort	MI
<i>I</i> anistee	MI
<i>l</i> inneapolis	ΜN
St. Paul	MN
Kansas City	MO
Senatobia	MS
Asheville	NC
Chapel Hill	NC
Sanford	NC
Blairstown	NJ
awrenceville	NJ
lewark	NJ
Pennington	NJ
Princeton	NJ
Ridgewood	NJ
Jnion	NJ
Brooklyn	NY
New York	NY
lew York	NY
	NY
Syracuse	
Vesthampton Beach	
Vhite Plains	NY
Athens	ОН
Dxford	OH
Painesville	OH
Alton	ON
Buelph	ON
Sudbury	ON
oronto	ON
Corvallis	OR
Eugene	OR
Annville	PA
Bryn Mawr	PA
n yı ı ıvlavvi	FA



PA

RI

RI

SC

SC SD

ΤN

ТΧ

ТΧ

VA

WA

WA

WA

WI

WI

WI

WI

WV

WY

CA CA CA CT FL FL GA IL GA GA MA MD MD MD MD MD

Carlisle

Gettysburg

Haverford

Lancaster

Norristown

Philadelphia

Swarthmore

Providence

Providence

Watertown

Nashville

Galveston

Chatham

Farmville

Front Royal

Lexington

Middleburg

Richmond

Sellingsgrove

Williamsburg

Roanoke

Bellevue

Kirkland

Seattle

Hatley

Necedah

Wausau

Wausau

Laramie

Lewisburg

Blacksburg

Charlottesville

Charlottesville

Dallas

Clemson

Estill

Rosemont

Villanova

Indiana

Dickinson College Gettysburg College Haverford College Indiana University of PA Thaddeus Stevens College of Tech. Haverford College University of Pennsylvania Rosemont College Swarthmore College Villanova University Hope High School Rhode Island School of Design **Clemson University** Estill Library Redlin Art Center Vanderbilt University Southern Methodist University Galveston Art Center Virginia Tech Jefferson School City Center University of Virginia Chatham Hall Longwood College Randolph Macon Academy Washington & Lee Middleburg Library 4-H Center Headquarters Hollins College Susquehanna University William & Mary College Newport Way Library Robert Frost Elementary School Seattle Aquarium Hatley Branch Library Necedah Public Library The Grand Theater Leigh Yawkey Woodson Art Museum Carnegie Hall University of Wyoming

Golf, Country, Tennis, Yacht & Ski Clubs

Quail Lodge Golf Club	Carmel Valley
Angeles National Golf Club House	Sunland
La Rinconada Country Club	Los Gatos
Noroton Yacht Club	Noroton
Jupiter Island Club	Jupiter
WaterColor Beach Club	WaterColor
Capital City Club	Atlanta
Bolingbrook Golf Club	Bolingbrook
Horseshoe Bend Golf Club	Atlanta
Frederica Golf Club	Sea Island
Martha's Vineyard Golf Club House	Edgartown
Rolling Road Country Club	Baltimore
Harborview Marina & Yacht Club	Baltimore
Lakewood Country Club	Rockville
Norbeck Country Club	Rockville
Baltimore Country Club	Timonium

Crystal Downs Club House	Crystal Lake	MI
Crystal Downs Golf Shop	Frankfurt	MI
Grand Traverse Yacht Club	Traverse City	MI
Yellowstone Club Sales Center	Big Sky	MT
Ridgewood Country Club	Ridgewood	NJ
Barrie Country Club	Barrie	ON
Mad River Golf Clumb	Creemore	ON
Ovinbyrd Golf Club	Muskoka	ON
Otter Creek Golf Club	Otterville	ON
Rosedale Golf Club	Toronto	ON
Weston Golf Club	Toronto	ON
Merion Golf Club	Ardmore	PA
Carnegie Abbey Club House & Condo	Jamestown	RI
Atlantic Beach Club	Middletown	RI
Carnegie Abbey Golf Course	Middletown	RI
Clam Bake Cub	Middletown	RI
Rose Hill Tennis Center	Bluffton	SC
Caicos Islands		
Glenmore Country Club	Charlottsville	VA
Greensprings Country Club	Williamsburg	VA
Turks & Caicos Sporting Club Ambergris	Cay Turks & Caicos	Islands

· · · · · · · · · · · · · · · · · · ·	· · · · · · · · · · · · · · · · · · ·	
Government & Parks		
Flagstaff Court House	Flagstaff	AZ
Fernie City Hall	Fernie	BC
Crocker Guard Station	Lake Davis	CA
CA State Fish & Game Office & Lab	Placerville	CA
D.L. Bliss State Park Ranger Station	Tahoma	CA
Custom House Federal Building	Denver	CO
20th Street Recreation Center	Denver	CO
Lafayette Fire Station #2	Lafayette	CO
Loveland Fire Station #6	Loveland	CO
Algerian Chancery	Washington	DC
Embassy of Botswana	Washington	DC
Embassy of Costa Rica	Washington	DC
Nigerian Embassy	Washington	DC
Smithsonian Archives & Office Bldg.	Washington	DC
Swedish Embassy	Washington	DC
Historic Fire Station	Palm Beach	FL
Palm Beach Historic Fire House	Palm Beach	FL
St. Augustine City Hall	St. Augustine	FL
Bourbon County Courthouse	Paris	KY
Chelmsford Town Hall	Chelmsford	MA
Fenway Park	Boston	MA
Nantucket Public Safety Complex	Nantucket	MA
U.S. Coast Guard	Nantucket	MA
Govenor's Mansion	Annapolis	MD
Maryland Income Tax Building	Annapolis	MD
Maryland Treasury Building	Annapolis	MD
Harford County Building	Bel Air	MD
Prince Georges County Fire Station	Bowie	MD
Indian Head, Naval Sfc. Warfr. Ctr.	Indian Head	MD
Point Betsie Lighthouse Shop	Frankfurt	MI
John Ball Zoo, Treehouse Ctr.	Grand Rapids	MI
Ludington State Park Beach House	Ludington	MI
Marshall City Hall	Marshall	MI
Traverse City Commons	Traverse City	MI

Commercial **Project List**

Atlanta

Atlanta

Sea Island

Cambridge

Chatham

Baltimore

Big Fork

Bluffton

Peapack

Santa Fe

Santa Fe

Albuquerque

Boonesboro

Thompsonville

Grand Rapids

GA

GA

GA

MA

MA

MD

MD

MI

MI

MT

NC

NJ

NM

NM

NM

Traverse City Chamber of Comm. Traverse City Visitors' Center Marine Corps Air Station Cherry Pt. Chatham County Court House Stoney Brook Millstone Assoc. **Defiance County Jail** Ancaster Fairgrounds Pavilion Seaforth Town Hall Italian Consulate Kortright Center for Conservation Woodstock Town Hall Letterkenney Army Depot Newport Public Boaters Facility Roger Williams Zoo Georgetown County Courthouse Coolidge Park Carousel Building Frank E. Moss Federal Courthouse Randolf Macon College Longwood Technology Center Fredericksburg Courthouse Fort Monroe General's Residence Southside Community College Stonewall Jackson Firehouse Washington Bldg., VA State Offices Virginia Dept. of Transportation Army National Guard Readiness Ctr. County Commissioner's Office Bldg. Bayfront Bed & Breakfast

Hotels, Resorts & Spas

Marriott Grand Hotel Battle House Renaissance Mobile Ventana Inn & Spa Hotel Los Gatos **Orleans Hotel** Vintage Inn, Sutter Home Winery Hotel Jerome Garden of the Gods Resort Biltmore Hotel Bayfront Bed & Breakfast St. Augustine Inn Birchwood Inn Imperial Hotel Winecoff Hotel **Cloister Hotel & Resort** Inn at Harvard Chatham Bars Inn Admiral Fell Inn South Mountain Inn Kinlochen Lodge Herkimer Hotel Kootenai Lodge & Resort Candlewood Suites Virgin Spa at Natirar Hotel Parq Central Hotel Santa Fe Santa Fe Motel

Traverse City Traverse City Havelock Pittsboro Pennington Defiance Ancaster Seaforth Toronto Woodbridge Woodstock Chambersburg Newport Providence Georgetown Chattanooga Salt Lake City Ashland Farmville Fredericksburg Hampton Keysville Manassas	M M C C J H C C O O O O O P R R S T U A A A A A A
Richmond Rocky Mount	VA VA
Walla Walla	WA
Martinsburg	WV
St. Augustine	FL
Fairhope Mobile	AL AL
Big Sur	CA
Los Gatos	CA
Old Sacremento	CA
St. Helena	CA
Aspen	CO
Colorado Springs	CO
Coral Gables	FL
St. Augustine	FL
St. Augustine	FL
St. Petersburg	FL

Rolling Hills Farm
Castle Hill Beach Cottages
The Chanler at Cliff Walk
Ocean House Resort Hotel
Weekapaug Inn
Gaylord Opryland Hotel
Liberty Hotel
Shenandoah Hotel
Jefferson Street Inn
Greenbrier Spa

Medical Facilities

Monterey Penin. Ortho/Sports Med.
Visiting Nurse & Hospice Care
Boise V.A. Medical Center
St. Luke's Regional Medical Center
Timonium Medical Center
Café Deluxe
Old Line Center
Munson Manor Hospitality House
La Esquina Medical Center
Ronald McDonald House
Blue Ridge Interceptive Center

Restaurants/Winerys

Mastro's Steakhouse Starlane Winery Columbia Restaurant Pizza Time Eddie's Bar & Grill Lou Malnati's Pizzeria Anejo Restaurant Blue Corn Restaurant & Brewery Josh's Ranch House Bar-B-Q Chateau des Charmes Winery Peller Estates Winerv Ducharme Winery Pickel Barrel Restaurant Sokol Blosser Winery Alexana Winery Tony Mandola's Restaurant Red Eye Brewing Company


Miscellaneous & Retail

Chula Vista Olympic Training Ctr. Los Gatos Plumbing Supply Ebner Hotel (retail & offices) D'arrigo Co. Bros. Corp. Offices Cardinal Mill **REI Flagship Store Restoration Hardware** TransAfrica Sandy Beaver Center Frederica Real Estate Office Melaleuca Corp. Headquarters Yellowstone Plaza

Westport Cincinnati Newport Newport Watch Hill Westerly Nashville Cleburne Roanoke Wausau Greenbrier	NY RI RI RI TN XA WI WV
Monterey Santa Barbara Boise Boise Bethesda Gaithersburg Waldorf Traverse City Santa Fe Portland Roanoke	CA ID ID MD MD MD MI NM OR VA
Palm Desert Santa Barbara St. Augustine St. Augustine Coeur d'Alene Schaumburg Falmouth Santa Fe Santa Fe Niagara-on-the-lake Niagara-on-the-lake Niagara-on-the-lake Toronto Dayton Newberg Houston Wausau	CA FL II MM NM ON ON ON OR TX WI
Chula Vista Los Gatos Old Sacramento Salinas Boulder Denver Greenwich Washington Gainesville Sea Island Idaho Falls	CA CA CA CO CO CT DC GA GA

ID

Idaho Falls



Wild Turkey Bourbon Visite	ors Center	Lawrenceburg	KY
Cunard Building		Boston	MA
CVS		Boston	MA
Calvert St. Office Bldg.		Baltimore	MD
Camden Yards Train Static	n	Baltimore	MD
Charlevoix Community For	undation	East Jordan	MI
Main Street Center		East Jordan	MI
Evergreen Day Care		Holland	MI
City Market Center		Kalamazoo	MI
Briny Building		Manistee	MI
Schmidt Realty		Traverse City	MI
Peer House		Minneapolis	MN
JLF & Associates Office		Bozeman	MT
Montana Tile & Stone		Bozeman	MT
PTA Thrift Store		Carrboro	NC
Lincoln/Washington Street	Bldg.	Santa Fe	NM
Brooklyn Navy Yard - GM0		Brooklyn	NY
Dykes Lumber Company		Hawthorne	NY
Pottery Barn		Huntington	NY
Warburton Wells Building		Yonkers	NY
241 Lakeshore East		Oakville	ON
Penguin Industries		Coatsville	PA
Narragansett Towers		Narragansett	RI
Swan Point Cemetery		Providence	RI
Max Mehl Building		Fort Worth	TX
Firehouse Square Office B	uilding	Alexandria	VA
Plasters Commercial Build	ling	Leesburg	VA
Baskets Etc.		Roanoke	VA
Whitehorse Auto Wash		Warrenton	VA
Red Canoe Credit Union		Castle Rock	WA
Coldwell Banker Offices		Greenville	WI
Rothschild Pavilion		Rothschild	WI
312 2nd Street		Laramie	WY
Pier One Stores		United States and	d Canada
The Grange	Clarksburg	ON	Canada
Old Bridle Shop	Dundas	ON	Canada
Loredo Farms	Southgate	ON	Canada
Royal Caribbean Port		Falmouth	Jamaica

14/1 J T

Multi-Family & Urban Development

Colony at Grand Luxury Condos	Fairhope	AL
Hacienda Desert Mtn. Condos	Scottsdale	ΑZ
Hope VI Housing Project	Tucson	ΑZ
Park Hamilton Condos	Beverly Hills	CA
Orleans Hotel	Old Sacramento	CA
Sainte Claire Building	San Jose	CA
Bancroft Place	Washington	DC
Village of Baytowne Wharf	Sandestin	FL
Bridges of Watersound Condos	Seagrove Beach	FL
Windsor Village Centre	Vero Beach	FL
Atlantic Station	Atlanta	GA
Creston Apartments	Creston	IA
River Street Plaza Condos	Aurora	IL
Fulton Place Condos	Chicago	IL
Clocktower Pointe Condos	Countryside	IL
Brookwood Luxury Condos	Des Plaines	IL
Clock Tower Point Condos	Harwood Heights	IL

Moline Apartments Benton Terrace Condos Meadow Ridge Condos Trolley House Condos Village at Homeland Baker Lofts New Town Development Margaret Building Steinbach Building Pierrepont Regency at Lawrence Warburton-Wells Puck Building Washington & Greenwich St. 36 Bleecker Street 80th Street & Lexington 812 Greenwich Street Mills at High Falls Susan B. Anthony District Bldgs. Metro Housing Authority Lexington Apartments Heinz Lofts **Bristol Condos** Factors Walk Luxury Condos **Buckingham Village** Westover Apartments Sycamore House Country Club Apartments Rolling Oaks Condos Malvern Manor Apartments Jun Villa Condos

Religious Institutions

Holy Spirit Church German Congregational Church First Congretational Church Masonic Temple **Birmingham United Methodist** St. Mary's Episcopal Church Ascension Evangelical Lutheran Christ Episcopal Church First Presbyterian Church United Methodist Church Westminster Presbyterian Church Westminster Presbyterian Church Bruton Parish Episcopal Church Fairfax Presbyterian Church Harmony United Methodist St. Frances De Sales Church Crestwood Presbyterian Church Ironbridge Baptist Church South Minster Church First Baptist Church Ministry Calvary Baptist Church Good Shepherd Lutheran Church Zion Church Sacred Heart Cathedral

Moline Naperville Northbrook Boston Baltimore Grand Rapids St. Charles Omaha Asbury Park Brooklyn Lawrence Mamaroneck Manhattan Manhattan Manhattan Manhattan Manhattan Manhattan Rochester Rochester Cleveland Portland Pittsburgh Charleston Arlington	IL IL IA MONE JYYYYYYYY NYYYYH RACCA
Pittsburgh	PA
Ashburn Leesburg Manassas Richmond	VA VA VA VA
Seoul	VA So. Korea

Sacramento	CA
Longmont	CO
Loveland	CO
Washington	DC
Alpharetta	GA
High Point	NC
Baltimore	MD
Columbia	MD
Elk Rapids	MI
Paoli	PA
Upper St. Clair	PA
West Chester	PA
Williamsburg	PA
Fairfax	VA
Hamilton	VA
Purcellville	VA
Richmond	VA
Richmond	VA
Richmond	VA
Roanoke	VA
Winchester	VA
Woodbridge	VA
Fond du Lac	WI
Charlestown	WV



For professionals: www.kolbe-kolbe.com For homeowners: www.kolbewindows.com



715.842.5666

© 2014 Kolbe & Kolbe Millwork Co., Inc. Kolbe & Kolbe Millwork Co., Inc. reserves the right to change specifications without notice. The photography featured herein does not necessarily imply an endorsement of Kolbe products by the property owners. Photography used may not represent current Kolbe product features and options. Center cover photo courtesy of De Leon & Primmer Architecture Workshop. Right cover photo courtesy of Kenneth M Wyner Photography, Inc. Back cover photo interior design by C2 Limited Design Associates, LLC.

